Whether you're a Class I, Regional or Shortline Railroad, you face an array of challenges in this hyper-competitive environment for freight transport. Getting the shipment from point A to point B as quickly and safely as possible is always the goal, but you're under the gun to do more with less.

> Technology from ACS Railroad Solutions can help you navigate complexity and give you a competitive edge. Our product and service offering can directly impact many of the key value drivers for your railroad.

ACS Railroad Solutions Our Innovation Keeps Your Trains Rolling

ACS Railroad Solutions Products and Services for Today's Railroading Environment





What We Do For You!



Operational Efficiency Get your locomotives repaired quickly and back on the road



Sustainability Reduce your Greenhouse gas emissions and lower fuel costs



Enhanced Safety & Employee Wellbeing For both Train Crews and Repair Shop associates



Regulatory Compliance Products & Services to ensure compliance with FRA and/or internal requirements



Connectivity A range of cables, antennas, converters and specialty products that facilitate both in-cab and remote data acquisition



Idle Reduction Lithium Ion Battery Technology, working in conjunction with an AESS, reduces fuel usage and GHG emissions by maximizing time between Locomotive restarts




Mechanical Labor

Retrofit locomotives with new technology

Systems Integration

Troubleshooting


A Day in the Life of a Yard Locomotive



Moving cars around and positioning them to form a train

Typically 7 hours a day

Presented data represents estimates based on data obtained from locomotive on-board systems and railroad associate input Your experience may vary



When not in use, locomotives cannot be turned off for extended time periods:

- Risk of not being able to restart due to battery discharge
- A variety of on-board systems may need to remain operational

A yard locomotive could idle for 17 hours a day, equating to:

- 87 gallons of additional fuel use
- 2000+ pounds of additional GHG emissions

Railroad Solutions

Employing an Automated Engine Start/Stop System is a typical way to reduce idle time But there are significant drawbacks

AESS systems produce a binary result - all primary systems either on or off



HVAC Systems

- The efficacy of an AESS system is often nullified by weather conditions
- Train Crews often override the AESS and idle the locomotive in order to maintain a comfortable temperature



Safety & Analytic Systems

- Capture of in-cab and external video may be compromised
- Predictive maintenance and other locomotive analytic data may not be captured

Additional engine starts create wear and tear that can drive up maintenance costs



Electric Starter replacement cycles may increase from 2 years to 1 year



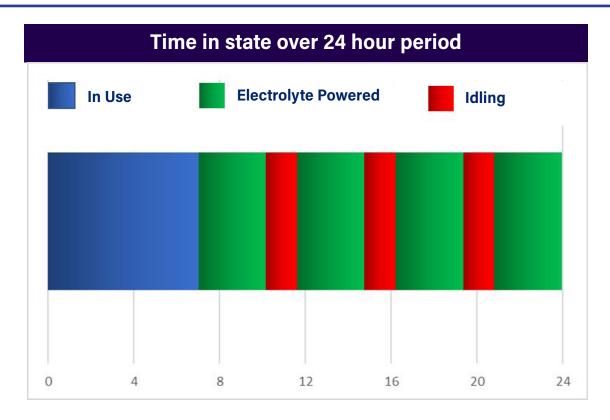
Oil/Oil Filter and Fuel Filter replacements cycles many increase from 6 months to 3 months



Mechanical Labor may increase by 200+ hours per year



The ACS-RS Electrolyte Power System Can Reduce Idle Time by 74%



- Using Lithium Ion Battery technology, the ACS-RS Electrolyte Power System can power locomotive system loads for up to 3.15 hours* continuously
- The system can be fully recharged by having the locomotive under power for 1.45 hours
- Idle time is reduced from 17 hours to 4.35 hours
- This example represents the most conservative scenario
 - HVAC system and other parasitic loads fully powered (83% reduction possible if HVAC system is not operated)
 - Assumes In Use time is contiguous non contiguous use would enable the ACS-RS Electrolyte Power system to recharge while is use, instead of while idling
- Additional maintenance related costs savings via fewer engine starts

Payback in well under 2 years

* Cycle time is system wattage dependent

Potential Idle Hrs. Year	Idle Hrs. Post Implementation 1164 Hrs	Fuel Savings	Maintenance Savings	Total Yearly Savings
4538 Hrs		\$89,500	\$5,197	\$94,697
Locomotive in use 7 hours/dayAvailable in Yard 270 days	 74% reduction in Idle Time 	 5.1 gallons used per idle hour \$5.20/gal price for diesel fuel 	Electric StartersOil/Oil Filters, gas filters	



Also Provides A Variety of Non-Financial Benefits



Reduced Green House Gas Emissions

- Proportional decrease in both running and • cold start emissions (approx 2000 lbs./day)
- **Reduction in:**

• CO

- NOX
 - SO2

 - CH4
- CO2
- 03
- Reduction in other EPA regulated pollutants:
- Unburned diesel Fuel
- Engine Oil Slip into Exhaust



More Reliable Engine Starts

- ACS-RS Electrolyte Power System trickle charges the lead acid batteries while in operation so they are ready to go when the locomotive needs to restart
- For optimum results, pair with the ACS-RS Battery cranking monitor to provide an incab display of battery voltage levels





Enhanced Crew Comfort & Safety/ Improved Community Relations

- Crews can operate in a temperature controlled environment
- Walkways, step and cab fully lighted to enhance safety
- CIC and TIR systems continue to operate
- Reduced noise and odoriferous emissions for the surrounding communities





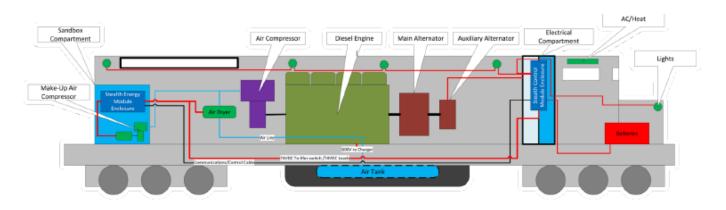


Applying the ACS-RS Electrolyte Power System can maximize the impact of your current AESS

Extend the time between restarts

- Electrolyte Power system powers auxiliary air compressors, minimizing restarts due to drop in main reservoir air pressure
- Topping off the Lead Acid battery reduces the possibility of parasitic load drain that may necessitate an engine restart
- Lithium Ion battery continue to power locomotive auxiliary loads, including the HVAC system - removing the key motivation to over-ride the AESS.

System Installation



- Electrolyte Power System Lithium-Ion Battery mounts in the Sandbox at the rear or the locomotive
- Electrolyte Power System Control Module mounts in the cab's electrical compartment
- ACS-RS can create an interface to your installed AESS and connect it during installation - ensuring the two systems work in concert.



Based on Technology Proven In Other Harsh Duty Applications



Ambulances

Tug Boats





Railroad Solutions

ACS-RS Electrolyte Power System Specifications



Option 1 *Electrolyte* - 30

- Capacity: 33.2 kWH @ 72.9 nominal voltage
 - Weight: 560 lbs
- Recharge Time:
 - Cycles:
- Partial Load Run Time:
 - Full Load Run Time:
- me: 1.4 hours (approximately)
- es: 5 cycles/day (w/locomotive in use 7 hours)
- ne: 4.2 hours @ 7400 Watts
 - Time: 2.1 hours @ 14,800 Watts

- Option 2 *Electrolyte* 45 49.8 kWH @ 72.9 nominal voltage
- 945 lbs
- 1.4 hours (approximately)
- 4 cycles/day (w/locomotive in use 7 hours)
- 6.3 hours @ 7400 Watts
- 3.15 hours @ 14,800 Watts

